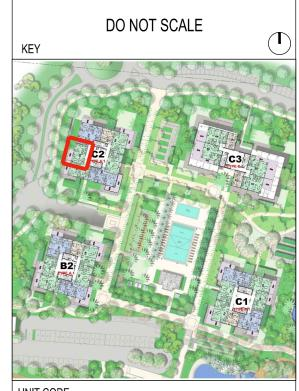


□ C146

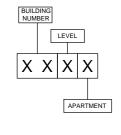
■ C246

□ B246

UNIT AREA = 659.93 sq.ft TERRACE AREA = 156.51 sq.ft TOTAL = 816.44 sq.ft



UNIT CODE



All dimensions are in millimeter.

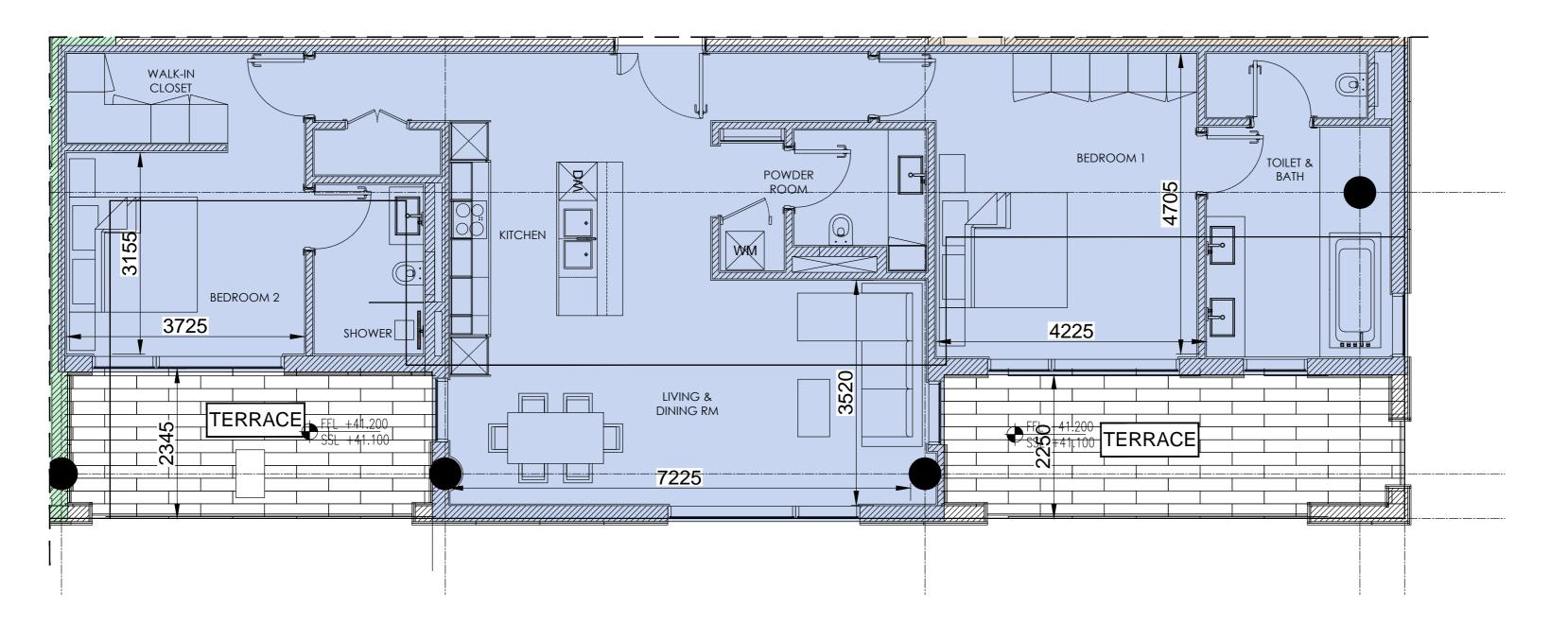
This drawing is for illustrative purposes only and shall not be considered as exact scale replicas of the final product. The actual unit may have slight variances in size and design.



BUILDING - C2 LEVEL-04 1 BED APARTMENT

27.05.2018

REV: 0

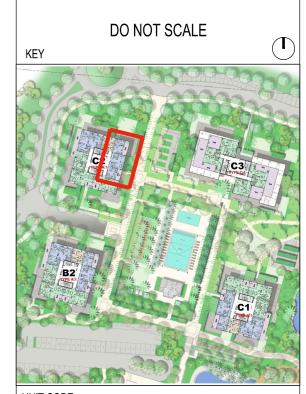


☐ C152

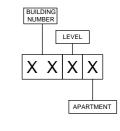
■ C252

☐ B252

UNIT AREA = 1312.23 sq.ft TERRACE AREA = 326.79 sq.ft TOTAL = 1639.02 sq.ft



UNIT CODE



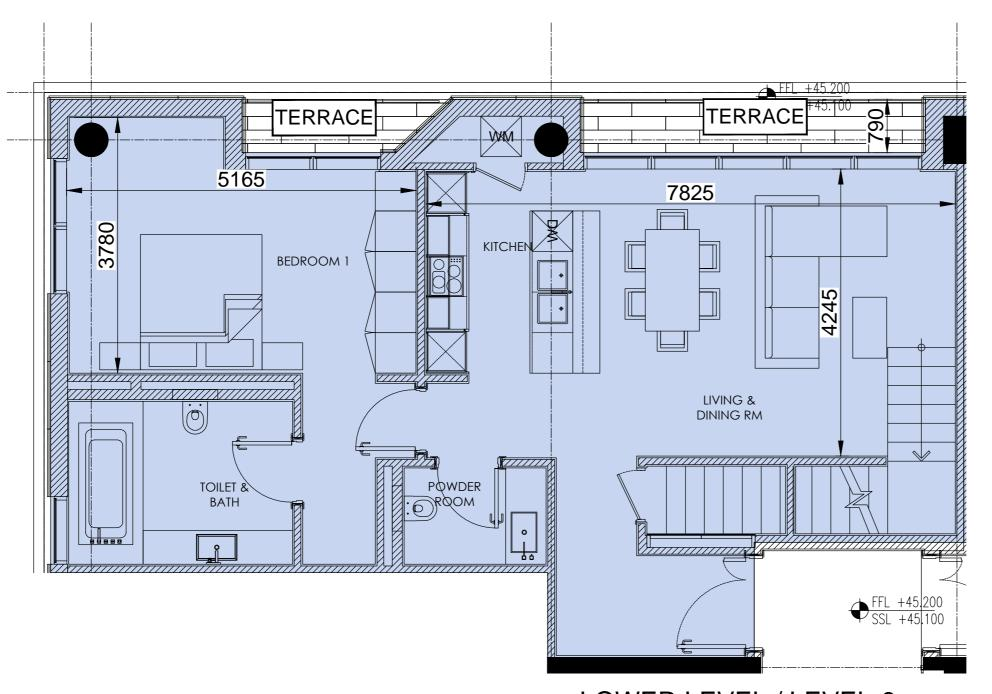
All dimensions are in millimeter. This drawing is for illustrative purposes only and shall not be considered as exact scale replicas of the final product. The actual unit may have slight variances in size and design.



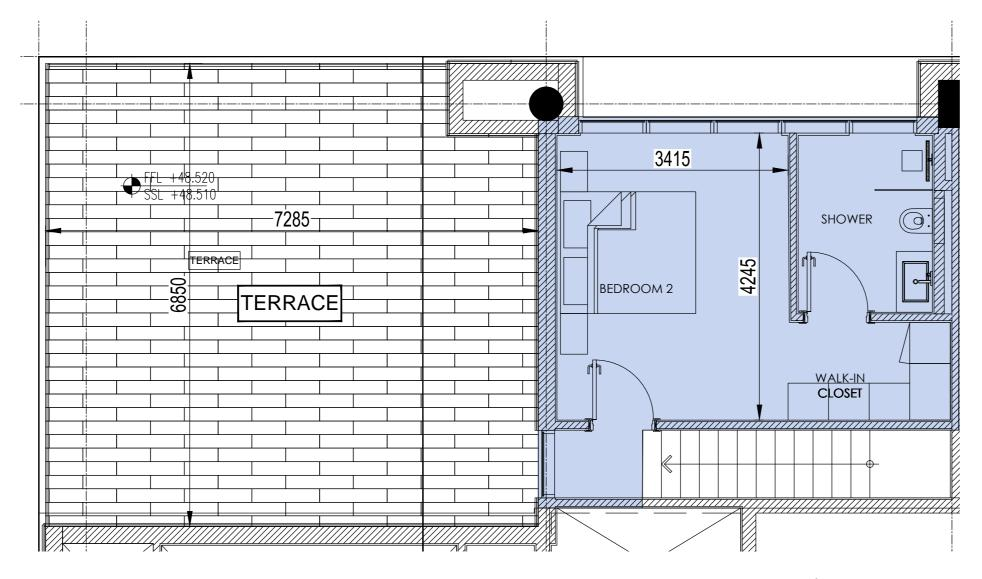
BUILDING - C2 LEVEL-05 2 BED APARTMENT

27.05.2018

REV: 0



LOWER LEVEL / LEVEL-6



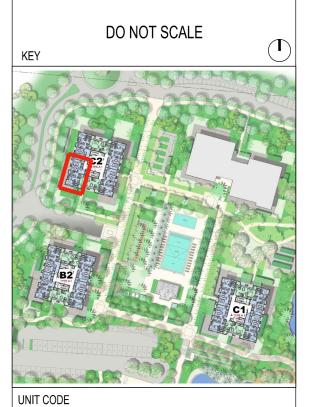
UPPER LEVEL / LEVEL-7

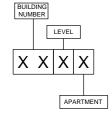
□ C166

■ C266

□ B266

UNIT AREA = 1243.55 sq.ft TERRACE AREA = 612.68 sq.ft TOTAL = 1856.23 sq.ft





Disclaimer:
All dimensions are in millimeter.

This drawing is for illustrative purposes only and shall not be considered as exact scale replicas of the final product. The actual unit may have slight variances in size and design.



BUILDING - C2 LEVEL - 6 & 7 PENTHOUSE 2 BED DUPLEX

27.05.2018

REV: 0

UNIT AREA = 528.29 sq.ft TERRACE AREA = 0 sq.ft TOTAL = 528.29 sq.ft

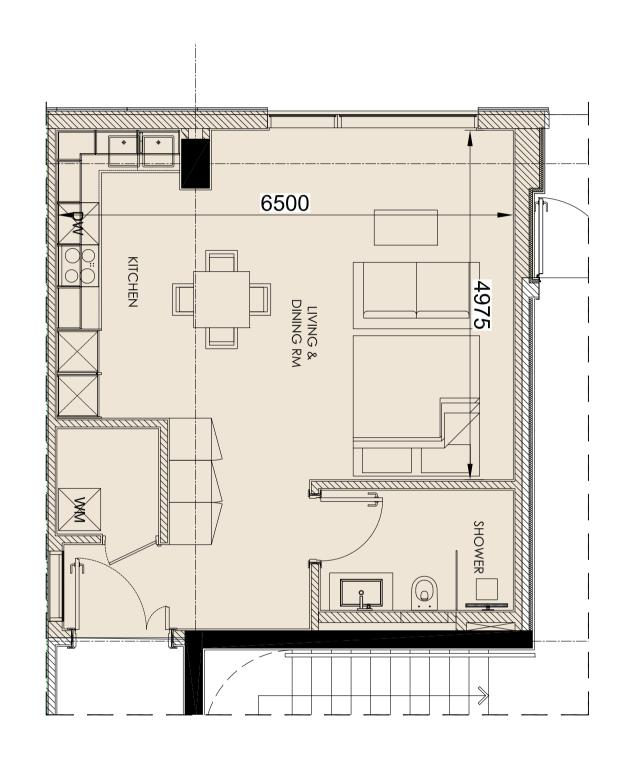
27.05.2018

BUILDING - C2 GROUND FLOOR STUDIO APARTMENT

| C1G1 | C2G1 | B2G1

the neighbourhood

Disclaimer:
All dimensions are in millimeter.
This drawing is for illustrative purposes only and shall not be considered as exact scale replicas of the final product. The actual unit may have slight variances in size and design.





X X LEVEL

Æ

DO NOT SCALE